Aero-hydrodynamic loads investigations for different constructions in turbulent flows with special verification approach

Saveliy Kaplunov¹, Natalya Valles², Lidya Shitova³, Valeriy Foursov⁴ Federal Budget-funded Institute for Machine Science named after A. Blagonravov of the Russian Academy of Sciences, Moscow, Russia ¹Corresponding author E-mail: ¹saveliykaplunov@gmail.com, ²klevdr54@mail.ru, ³shitova-46@mail.ru, ⁴97dis@mail.ru

Received 3 June 2019; accepted 18 June 2019 DOI https://doi.org/10.21595/vp.2019.20845

Check for updates

Copyright © 2019 Saveliy Kaplunov, et al. This is an open access article distributed under the Creative Commons Attribution License, which permits unrestricted use, distribution, and reproduction in any medium, provided the original work is properly cited.

Abstract. The paper is devoted to the analysis of numerical modeling data exact as it possible to determine aero-hydrodynamic loads from high-speed trains on different constructions and objects of transport infrastructure. These investigations include pressure and flow velocities distributions definition on the surfaces for specified objects and also with special investigation of amplitude-frequency characteristics for the individual construction elements. According to proposed special verification methodical approach it confirms efficiency and correctness of the results obtained by authors. This includes too the application of the main original combined numerical approach as for calculation process so as for effective verification of these results with support of special analysis in case of different proposed verification schemes.

Keywords: aero-hydrodynamic loads, infrastructure facilities, Karman vortices, amplitudefrequency characteristics, turbulence models, finite volumes method, coefficients of lift and drag forces, method of discrete vortices.

1. Introduction

This work is step forward to creation and application of mathematical models for the most dangerous oscillations excitation mechanisms for different constructions in liquid or air flow, as well as to creation of efficient computational methods for description of these models and processes. The paper contains some results of analysis for numerical modeling data, exact as it possible to determine aerodynamic loads in all these cases with constructions and objects of transport (Fig. 1). It includes definition of pressure and flow velocities distributions on the surfaces of specified objects and also with special investigation of amplitude-frequency characteristics for the individual construction elements. According to proposed special verification methodical approach [1-3] authors confirmed efficiency and correctness of the obtained results. This includes too the application of the main original combined numerical approach as for calculation process so as for effective verification of obtained results with support of special analysis.



Fig. 1. Application of the proposed approach in railway transport systems (the pedestrian bridge)

Numerical investigation method of hydrodynamic forces arising from separated flow, and construction oscillations excited by these forces, were worked out by authors. For this task decision authors proposed numerical methodic (Fig. 2) of aero-hydrodynamic loads modeling from high-speed trains (ANSYS-CFX) –2D-3D task decisions in combination with some specially chosen vortices methods, such as elaborated in Institute for Machine Science of the Russian Academy of Sciences Modernized Method of Discrete Vortices (MMDV) – for decision of 2D – tasks especially in this direction [4, 5].

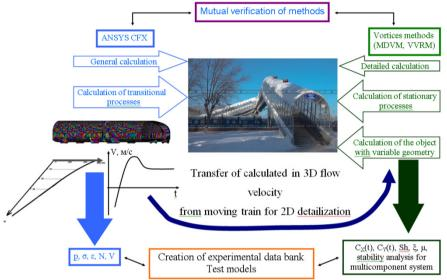


Fig. 2. The Scheme of proposed combined approach functioning for complicated systems decision (elaborated by authors [2, 5])

2. Numerical methodic of aero-hydrodynamic loads modeling

2.1. (ANSYS - CFX) - for decision of 3D tasks

Basic equations. In this case aerodynamic loads on high-speed trains and on infrastructure objects are defined by use of decision of Navies-Stokes 3D non-stationary non-linear Eq. (1) of hydro-gas-dynamics with account of medium viscosity [6].

The main assumptions are the next:

- 1. Mass forces are out of consideration.
- 2. Medium is not compressible at first stage.
- 3. Process is isothermal:

$$\rho \frac{\partial u}{\partial t} + \rho u \frac{\partial u}{\partial x} + \rho v \frac{\partial u}{\partial y} + \rho w \frac{\partial u}{\partial z} = -\frac{\partial \rho}{\partial x} + \mu \left(\frac{\partial^2 u}{\partial x^2} + \frac{\partial^2 u}{\partial y^2} + \frac{\partial^2 u}{\partial z^2} \right),$$

$$\rho \frac{\partial v}{\partial t} + \rho u \frac{\partial v}{\partial x} + \rho v \frac{\partial v}{\partial y} + \rho w \frac{\partial v}{\partial z} = -\frac{\partial \rho}{\partial y} + \mu \left(\frac{\partial^2 v}{\partial x^2} + \frac{\partial^2 v}{\partial y^2} + \frac{\partial^2 v}{\partial z^2} \right),$$

$$\rho \frac{\partial w}{\partial t} + \rho u \frac{\partial w}{\partial x} + \rho v \frac{\partial w}{\partial y} + \rho w \frac{\partial w}{\partial z} = -\frac{\partial \rho}{\partial z} + \mu \left(\frac{\partial^2 w}{\partial x^2} + \frac{\partial^2 w}{\partial y^2} + \frac{\partial^2 w}{\partial z^2} \right).$$
(1)

Besides, it is necessary to satisfy equations of indissolubility and of state:

AERO-HYDRODYNAMIC LOADS INVESTIGATIONS FOR DIFFERENT CONSTRUCTIONS IN TURBULENT FLOWS WITH SPECIAL VERIFICATION APPROACH. SAVELIY KAPLUNOV, NATALYA VALLES, LIDYA SHITOVA, VALERIY FOURSOV

$$\frac{\partial \rho}{\partial t} + \frac{\partial (\rho u)}{\partial x} + \frac{\partial (\rho v)}{\partial y} + \frac{\partial (\rho w)}{\partial z} = 0.$$
(2)
$$p = \rho RT,$$
(3)

where u, v, w – unknown velocity vector components (according to axes x, y, z), p –pressure, t – time, μ – dynamic viscosity coefficient for air, ρ – density, R – universal gas constant, T – temperature.

It is also necessary to define boundary and initial conditions.

For wind flows modeling simplification it is rationally to suppose them to be incompressible ($\rho = idem$) and isothermal. Mass forces are not taken into account. As exact analytical solutions of Navies-Stokes 3D non-stationary non-linear equations are absent, for real tasks solution Finite Volume Method (FVM) [3, 5]. is successfully applied in practice.

2.2. Modernized method of discrete vortices (MMDV) - for decision of 2D - problems [3]

Method does not require grids construction and does not contain empirical parameters.

The numerical scheme is stable (there are no stops due to unlimited growth of variables number).

The developed method significantly extends possibilities of vortex formation mechanism numerical study at arbitrary motion and streamlined bodies shape changing

Existing software systems of computational fluid dynamics with grid methods are sometimes ineffective, because calculation of variable geometry structures is extremely long.

On a single mathematical and computational basis it is possible to create software hierarchy system which covers a wide range of applications. According to this basis with account of physical experiment applicability limits these schemes and models are realized successfully. Method is characterized by unique ability of vortex traces and flow formation at the same time. The dimension of problem is significantly reduced, since it is necessary to monitor not the entire area, but only vortices on the body surface and in the wake.

Apparently, it can be argued that the numerical experiment based on discrete vortices method has elements of what is commonly called "artificial intelligence" as it reproduces those features of process which were not explicitly incorporated into algorithms and models.

Calculation example with ANSYS – CFX (3D) and MMDV (2D) with application for pressure distribution definition on the surface of the pedestrian bridge and by according measuring and verification (Figs. 3-5).



Fig. 3. The pedestrian bridge

Direct calculations of flow velocity from high speed train aerodynamic effects were worked out in 3D by means of software module ANSYS (CFX), which allows on the base of Navies-Stocks equations to receive decision in form of dependence of flow velocity on the bridge from the distance between train and pedestrian bridge (all the surfaces of bridge). After that it is necessary to value magnitudes of flow velocity components near the bridge as V_1 – velocity in horizontal plane perpendicularly to bridge, V_2 – velocity in horizontal plane along the bridge and V₃ velocity in vertical plane perpendicularly to horizontal plane.

In this case it is necessary to choose the main air flow with velocity V_1 in horizontal plane perpendicularly to bridge in the direction to the bridge with corresponding values of velocity for 2D realization of task decision with MMDV application. Main results in this case of plain 2D task are in Fig. 5. Shown in Fig. 5 coefficients C_x and C_y give the opportunity to define dependencies of aerodynamic forces from time.

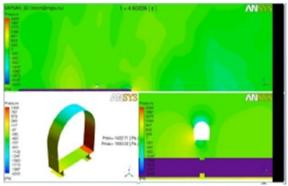


Fig. 4. Calculation of pressure on pedestrian bridge surface

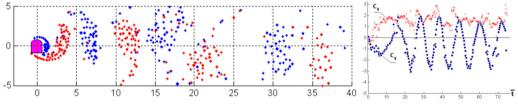


Fig. 5. The estimated Karman vortices paths and aerodynamic forces for the pedestrian bridge

3. Concluding remarks

It is necessary also to remark, that MMDV Method allows to research aerodynamic loads on bodies making arbitrary movements and to solve problems of body motion under aerodynamic forces.

The calculation was carried out using both statements (verification of relative differences are not more than 10-15 %) for the pedestrian bridge [3, 5, 7, 8], shown in Fig. 3-5.

Initial values of the approach flow velocity are obtained from the solution of problem in ANSYS CFX in 3D setting (its initial stage) (Fig. 2) in accordance with the scheme of methods interaction in combined approach framework. In a 3D setting, furthermore, pressure distributions on the bridge structure during the passage of a high-speed train under the pedestrian bridge are obtained (Fig. 3, 4) with pressure magnitudes from 200 till 1120 Pa ($p_{min} = 160$ Pa and $p_{max} = 1120$ Pa) as well as according dependences of lifting and drag forces from time and frequency characteristics of the flow loading process (Fig. 5).

The paper is devoted to the analysis and verification of numerical modeling data in determining of aero-hydrodynamic loads or vibrations and impacts from dynamic problems typical for high-speed trains influence on standard infrastructure facilities of JSC "Russian Railways", such as pedestrian bridges, wall screens and tunnels.

The purpose of this work is the analysis of data obtained by calculation of the frequency spectra components of the aero-hydrodynamic loads, pressure and speed or velocity distributions on the specified objects and amplitude-frequency characteristics for the individual construction elements.

It confirms efficiency and correctness of the results obtained by authors with the application attached to proposed original combined calculation approach. This approach is a linked system of carrying out complex research by two advanced calculation methods in their permanent interaction with an increased efficiency and with significant reduction in the cost (on 20-30 %) of expenditures realization for numerical investigations.

The obtained data were verified according to proposed scheme of interaction with the use of the bank of experimental data collected by authors, including test data at both the international standard models and the domestic ones (tests with liquid and air flows in wind tunnels and on aero-hydrodynamic stands). Relative error of such approach for the whole raw of decided tasks is about 10-17 %.

References

- Kaplounov S. M., Valles N. G., Solonin V. I. Analysis of errors agreement for Complex numericalexperimental investigations. Engineering Aero-Hydroelasticity: 2nd International Conference EAHE, Prague, 1999, p. 223-230.
- [2] Frolov K. V., Makhutov N. A., Kaplunov S. M., et al. Dynamic of Aero-Hydroelastic System Constructions. Science, Moscow, 2002, p. 570.
- [3] Kaplunov S. M., Valles N. G., Makhutov N. A., Dubinsky S. I., Samsonov V. A. Aerodynamic effect of high-speed trains on the infrastructure of JSC "RZD". The Bulletin of The Joint Academic Council of JSC "RZD", Vols. 1-2, 2016, p. 47-57.
- [4] Stepnov M. Statistical Methods of Processing with Results of Mechanical Tests. Reference Book. Mashinebuilding, Moscow, 1985, p. 231.
- [5] Kaplunov S. M., Chetverushkin B. N., Doubinskiy S. I., Valles N. G., Dronova E. A. Modeling of aerodynamic loads on infrastructure elements for high speed trains. Proceedings of the 1nd International Conference on Railway Technology: Research, Development and Maintenance, 2014.
- [6] Abramovich G. N. Applied Gasdynamics. Science, Moscow, 1969, p. 824.
- [7] Venikov V. A., Venikov G. V. Similarity Theory and Modeling (Applied to Tasks of the Electric Power Industry): Textbook. KD Librocom, 2014, p. 439.
- [8] Shin Y. S., Wambsganss H. W. Flow Induced Vibration in LMFBR steam generators. A state-of-theart review. Nuclear Engineering and Design, Vol. 40, Issue 2, 1977, p. 221-285.