# Application architecture and typical cases of big data technology in health management of civil aircraft system

#### Wang Zhaobing<sup>1</sup>, Wang Yi<sup>2</sup>, Cui Shimeng<sup>3</sup>

Beijing Aeronautical Science and Technology Research Institute of COMAC, Beijing, China <sup>1</sup>Corresponding author **E-mail:** <sup>1</sup>wangzhaobing@comac.cc, <sup>2</sup>wangyi4@comac.cc, <sup>3</sup>cuishimeng@comac.cc Received 15 November 2018; accepted 30 November 2018 DOI https://doi.org/10.21595/vp.2018.20428

Check for updates

Copyright © 2019 Wang Zhaobing, et al. This is an open access article distributed under the Creative Commons Attribution License, which permits unrestricted use, distribution, and reproduction in any medium, provided the original work is properly cited.

**Abstract.** Under the background of the big data era, the concept and technology of civil aircraft health management have been continuously innovated. This paper investigates the progress of health management technologies of mainstream manufacturers and airlines. Based on the analysis of operational data, this paper proposes a big data platform architecture for civil health management applications. Besides, the case of applying QAR data for prediction is introduced in the typical fault of air conditioning system, and the effectiveness of AR model in short-term trend prediction is verified.

Keywords: big data, health management, prediction.

#### 1. Introduction

Since the introduction of aircraft health management concepts and technologies by leading international civil aircraft manufacturers in the 1990s, a real-time monitoring and health management system based on air-ground data communication system has been established to monitor aircraft in real time after more than 20 years of development. The aircraft health management system can provide timely access to the health status of the aircraft, and effective management of the health status of the aircraft throughout its life cycle. Since 2010, especially the similar concept of Industry 4.0, health management is moving from component/machine center to customer-centered health management. The core of it is predictive analysis, in which big data technology and health management based on artificial intelligence and cloud computing will play an important role. In the era of big data, improving the research and service level of health management technology can better provide global services and life-cycle service solutions for large passenger aircraft in China, thus achieving high digitization, networking, integration, real-time and intelligent.

With the application of the new generation of data acquisition and transmission equipment in the civil aircraft, the airborne system and engine monitoring capabilities continue to improve. Besides, the maintenance historical data is growing day by day. The annual operating data of the three major domestic airlines has accumulated tens of terabytes. These massive data will further change the maintenance mode of the aircraft and improve the operational performance of the aircraft. In the era of big data, more and more data collection and analysis tools will be added to the airline operation management in the field of aviation maintenance, providing technical support for maintenance and support personnel to determine the cause of failure and maintenance measures in a timely manner, and to arrange maintenance time reasonably. This enables predictive maintenance, increases aircraft dispatch rates, and reduces maintenance costs.

Boeing's aircraft health management system is called the AHM system. Its architecture is based on the onboard maintenance system OMS+ air-ground data link + ground software platform AHM [1]. The system can provide real-time monitoring and decision support services for more than 42 % of the world's 777 aircraft and 28 % more than 747-400. At the 2017 Paris Air Show, Boeing launched a data analysis service called AnalytX, bringing together more than 800 data analysis experts scattered across the company's business areas, using scientific procedures and

methods to turn data into actionable customer solutions in areas such as fleet health management, fleet fuel consumption analysis, and fatigue risk management [2]. Airbus's health management system is called the AIRMAN system. In 2017, Airbus launched the new aviation data open platform Skywise, which is designed to integrate data owned by operators, maintenance companies and manufacturers, and then use comprehensive data to conduct operational analysis and provide decision-making reference for them [3]. At present, Chinese domestic airlines are also actively exploring aircraft big data applications, such as Air China, China Southern Airlines, China Eastern Airlines, and Hainan Airlines. They have independently developed relevant systems for real-time monitoring and health management of aircraft, optimizing fleet maintenance and engineering management [4]. In the development of ARJ21 and C919, COMAC is also very concerned about the functions of the health management system especially in the era of big data.

# 2. Application architecture of big data technology in typical airborne system health management

### 2.1. Data type

The civil aircraft operation data can be divided into the following three categories according to the generation time and transmission mode. When the aircraft is in the air, the aircraft and the ground health management system mainly use the ACARS (Aircraft Communications Addressing and Reporting System) data link for data cross-linking, and in the future, it is possible to apply the ground-air broadband. When the aircraft is grounded, the data cross-linking method between the aircraft and the ground health management system is based on wireless data transmission (wireless Wi-Fi/3G). In aircraft ground maintenance, a large amount of unstructured data will be generated during the stoppage and inspection process, generated and stored according to different airline internal standards. The different types and descriptions of the data are shown in Table 1 below.

Table 1. Classification of civil ancial operation data		
Source	Data type	Data description
Air-ground data link	Real-time ACARS messages	OOOI, DFD, ACMS event report, etc.
	ATG/Satellite communication	Real-time transmission of massive aircraft operation data.
Ground data link	QAR (quick access recorder) Post-flight ACARS messages	The QAR data continuously records the flight data of the entire flight phase, including flight altitude, speed, acceleration, pitch, tilt, heading and other flight parameters, temperature parameters, air pressure, wind speed and other environmental parameters inside and outside the cabin, aircraft engines and airborne systems. Performance parameters and status parameters can often reach hundreds of megabytes after decoding. Fault report, ACMS event report, configuration report.
Operational data	Maintenance record	Maintenance records, retention faults, repetitive faults, inspection records, etc. The contents of the records include fault phenomena, occurrence time, maintenance measures, replacement part numbers, and unstructured data based on manual entry. Reliability management data reflects the reliability of the operational
	Reliability management data	fleet, including aircraft use data power plant usage data, fault records, component replacement records, SDR, and repair records, etc.

 Table 1. Classification of civil aircraft operation data

## 2.2. Application architecture

In order to better explore the value of data and create endless possibilities, it is necessary to

build a big data platform for civil health management applications. The core is to collect and analyze the real-time state data during the operation of the civil aircraft and the massive information generated in the after-flight maintenance. With various algorithms and intelligent models, the system can monitor the status, diagnose and predict the fault, and then make appropriate decisions for maintenance activities based on the diagnosis or prediction information, the available resources and usage requirements. According to this platform, the problems of "over-repair" and "disrepair" can be avoided, the utilization rate of the system can be improved, and the contradiction between safety and economy in use and maintenance can be reasonably balanced to ensure the lowest cost of the whole life cycle.

The architecture of the big data platform for civil health management applications is shown in Fig. 1. The base layer mainly introduces industrial big data architectures (such as Hadoop, Spark, etc.) to complete data collection, storage, processing, and visualization. The data layer involves a variety of data types, large scales, and complex formats, including onboard monitoring sensor data, unit data, fault reports, maintenance data, and service announcements. The business logic layer collects and manages various types of health data, analyzes typical system fault characteristics and data relevance, and studies various data-driven AI models for data analysis, identification, reasoning, prediction, etc. The decision output layer forms a health analysis report and maintenance dispatch decision, converts the raw data into a maintenance support work instruction that the airline can directly identify and apply, and integrates with the main business processes such as operation control, maintenance control, and maintenance, to improve the airline operation to improve efficiency and economic cost savings [5].

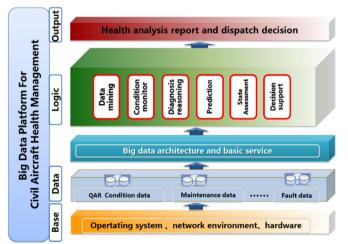


Fig. 1. Architecture of the big data platform for civil health management applications

#### 3. Case analysis of fault prediction for environmental control system

Based on the above ideas, we have developed a preliminary version of the data application platform and conducted related research on typical airborne system fault prediction. The following describes the typical fault of the environmental control system as an example.

#### 3.1. Introduction to the environmental control system

The environmental control system controls the internal environment of the aircraft cockpit, passenger cabin and equipment cabin. It is mainly divided into air distribution, boost control, heating, cooling, temperature control and air pollution control subsystem. The environmental control system fault prediction should be combined with continuous changes in system sensor parameters.

#### 3.2. Application of AR model in fault prediction

#### 3.2.1. AR model

The time series forecasting method is a method of extrapolating and predicting its development trend based on the development process and regularity of the fault phenomenon that can be reflected by the time series. It is an analogy or extension of the development process, direction and trend reflected by the time series by compiling and analyzing the time series, so as to predict the level that the working state of the equipment may reach in the next period of time.

Time series analysis requires less historical data and less workload, but it requires that the factors affecting the predicted object do not mutate. Therefore, it is suitable for short-term predictions with relatively uniform sequence changes and is not suitable for medium and long-term prediction. This method is mainly used to achieve trend prediction when there are no other states and events.

This paper mainly introduces the application of autoregressive model (AR) in this aspect. A model with the following structure is called a p-order autoregressive AR model:

$$\begin{cases} x_t = \varphi_0 + \varphi_1 x_{t-1} + \varphi_2 x_{t-2} + \dots + \varphi_p x_{t-p} + \varepsilon_t, \\ \varphi_p \neq 0, \\ E(\varepsilon_t) = 0, \ Var(\varepsilon_t) = \sigma_{\varepsilon}^2, \ E(\varepsilon_t \varepsilon_s) = 0, \ s \neq t, \\ Ex_s \varepsilon_t = 0, \ \forall s < t, \end{cases}$$
(1)

In the above formula, the time series  $\{x_1, x_2, ..., x_N\}$  are known measurement data and are assumed to be a zero-mean stationary random sequence, and N is the number of measured data.  $\varphi_1, \varphi_2, ..., \varphi_p$  are autoregressive coefficients, which are the parameters to be estimated of the model, s is the time point,  $\varepsilon_t$  is the independent white noise law obeying the mean value of 0 and the variance is  $\sigma_{\epsilon}^2$ , and for any s < t, there is no correlation between  $\varepsilon_t$  and  $x_s$ . The model order p is determined using the Akaike information criterion (AIC), and the model parameters  $\varphi_1, \varphi_2, ..., \varphi_p$  are determined using a least squares estimation method. The specific calculation method is not specifically described here, and other related papers can be referred to.

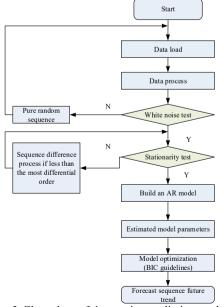


Fig. 2. Flow chart of time series prediction method

The process of AR model prediction is shown in Fig. 2 and can be described as follows:

- a) Obtaining a sequence of observations;
- b) Stationarity test, differential operation;
- c) White noise test;
- d) Fitting the AR model;
- e) Call the model to predict the parameter data.

#### 3.2.2. Application verification

The air conditioning system fault prediction case is mainly for the fault prediction research of the typical faults of the key components of the air conditioning system. By establishing the corresponding model, the key parameter data recorded in the QAR is used for fault prediction. Based on the analysis of the QAR data structure and the types of air conditioning system parameters of typical civil aviation aircraft such as Boeing 777, the typical historical faults and related data of the air-conditioning system of the corresponding models of the airlines are collected, and the fault prediction methods such as time series and gray model are adopted to achieve the target.

For the typical failure mode of airflow component flow reduction, the QAR data air conditioning component flow parameter "AC PACK FLOW" of an aircraft of the B777 model is selected to establish a fault prediction model. The system takes the QAR data of the cruise phase of the two flights of the aircraft from January 24, 2015 to January 26, 2015 as input. The system performs preprocessing such as abnormal value elimination and automatic sampling on the parameters.

Then, the ARMA model is used to predict the trend of the airflow component flow data in the future segment. As shown in Fig. 3, the green curve represents historical data, and the red curve represents predicted data. Comparing the predicted data with the pre-defined normal range threshold (240, 400) of the parameter, the fault prediction result that the airflow component flow rate is too low in the 27th day segment is obtained. In this prediction, the system will also provide links to relevant FIM and AMM manuals to guide troubleshooting.

After verification, the prediction result is consistent with the actual maintenance record of the airline. The aircraft was repaired on January 28th. "The air flow is too small to replace the left and right air conditioning flow valve air filter", which is in line with the data analysis results. On this basis, the system compares the predicted data with the real historical data, and the mean square error is about 96 %. The result is shown in Fig. 4, the red curve represents the prediction data, and the green curve represents the real history data.



Fig. 3. Prediction test results (system screenshot)

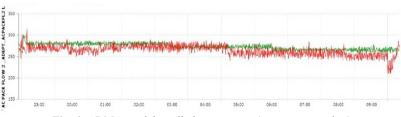


Fig. 4. ARMA model prediction accuracy (system screenshot)

#### 4. Conclusions

This paper briefly introduces the progress of mainstream manufacturers and airline health management technologies, comprehensively analyzes the operational data related to aircraft health and proposes a big data platform architecture for civil health management applications. Besides, the typical case of the data application platform developed is introduced. The export flow parameters of the air conditioning system are taken as the object, and the AR model is applied to predict the state trend based on sufficient historical QAR data. The effectiveness of the AR model in short-term trend prediction is verified by comparing the predicted results with the actual operational data.

#### References

- [1] Shanghai Institute of Aeronautical Measurement and Control Technology, Aviation Fault Diagnosis and Health Management Technology. Aviation Industry Press, Beijing, 2013.
- [2] Lei Cheng Boeing Global Services Group Begins Operations. International Aviation, 2017.
- [3] Sean Broderick, Li Xuan Airbus MRO Alliance focuses on "data" re-launch. Aviation Maintenance and Engineering, 2017.
- [4] Lan Nan Investigation on the development status of big data technology in the domestic MRO field the application practice of the big data technology of "Four Major Airways". Aviation Maintenance and Engineering, 2017.
- [5] Wang Zhaobing, Gao Limin Civil aircraft health management technology innovation in the era of big data. Aviation Maintenance and Engineering, Vol. 5, 2018, p. 20-25.